Catalog # DL4-H82E6



Synonym

DLL4,Delta4

Source

Biotinylated Human DLL4, His, Avitag, premium grade(DL4-H82E6) is expressed from human 293 cells (HEK293). It contains AA Ser 27 - Pro 524 (Accession # <u>NP_061947.1</u>).

Predicted N-terminus: Ser 27

It is produced under our rigorous quality control system that incorporates a comprehensive set of tests including sterility and endotoxin tests. Product performance is carefully validated and tested for compatibility for cell culture use or any other applications in the early preclinical stage. When ready to transition into later clinical phases, we also offer a custom GMP protein service that tailors to your needs. We will work with you to customize and develop a GMP-grade product in accordance with your requests that also meets the requirements for raw and ancillary materials use in cell manufacturing of cell-based therapies.

Molecular Characterization

DLL4(Ser 27 - Pro 524) NP_061947.1 Poly-his Avi

This protein carries a polyhistidine tag at the C-terminus, followed by an Avi tag (AvitagTM).

The protein has a calculated MW of 57.9 kDa. The protein migrates as 61 kDa±3 kDa when calibrated against <u>Star Ribbon Pre-stained Protein Marker</u> under reducing (R) condition (SDS-PAGE) due to glycosylation.

Labeling

Biotinylation of this product is performed using Avitag[™] technology. Briefly, the single lysine residue in the Avitag is enzymatically labeled with biotin.

Biotinylation

As determined by Quantative ELISA binding assay against streptavidin.

Endotoxin

Less than 0.01 EU per μg by the LAL method.

Host Cell Protein

<0.5 ng/µg of protein tested by ELISA.

Host Cell DNA

Sterility

Negative

Mycoplasma

Negative.

Purity

>95% as determined by SDS-PAGE.

>95% as determined by SEC-MALS.

Formulation

Lyophilized from 0.22 μ m filtered solution in PBS, pH7.4 with trehalose as protectant.

Contact us for customized product form or formulation.

Reconstitution

Please see Certificate of Analysis for specific instructions.

For best performance, we strongly recommend you to follow the reconstitution protocol provided in the CoA.

Storage

For long term storage, the product should be stored at lyophilized state at -20°C or lower.

Please avoid repeated freeze-thaw cycles.

This product is stable after storage at:

- -20°C to -70°C for 24 months in lyophilized state;
- -70°C for 3 months under sterile conditions after reconstitution.

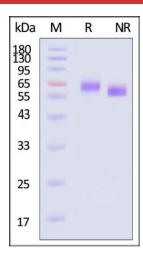
<0.02 ng/µg of protein tested by qPCR.

SDS-PAGE SEC-MALS





Catalog # DL4-H82E6



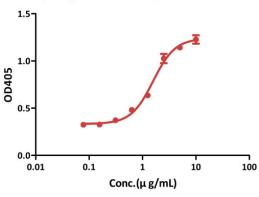
10x10⁻⁰

The purity of Biotinylated Human DLL4, His,Avitag, premium grade (Cat. No. DL4-H82E6) is more than 95% and the molecular weight of this protein is around 55-80 kDa verified by SEC-MALS. <u>Report</u>

Biotinylated Human DLL4, His,Avitag, premium grade on SDS-PAGE under reducing (R) and non-reducing (NR) conditions. The gel was stained with Coomassie Blue. The purity of the protein is greater than 95% (With <u>Star</u> <u>Ribbon Pre-stained Protein Marker</u>).

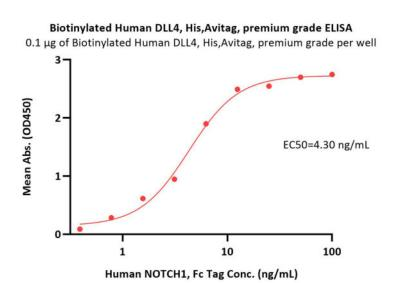
Bioactivity-Bioactivity CELL BASE

Biotinylated Human DLL4, His, Avitag, premium grade enhances BMP-2 induced alkaline phosphatase activity in ATDC5 cells



Biotinylated Human DLL4, His, Avitag, premium grade (Cat. No. DL4-H82E6) enhances Human BMP-2 Protein, premium grade (Cat. No. BM2-H4117) induced alkaline phosphatase activity in ATDC5 cells. The EC50 for this effect is $1.579 \ \mu g/mL$ (Routinely tested).

Bioactivity-ELISA





Immobilized Monoclonal Anti-Human DLL4 Antibody, Human IgG1 at 1 μ g/mL (100 μ L/well) can bind Biotinylated Human DLL4, His,Avitag, premium grade (Cat. No. DL4-H82E6) with a linear range of 0.1-2 ng/mL (Routinely tested).



>>> www.acrobiosystems.com

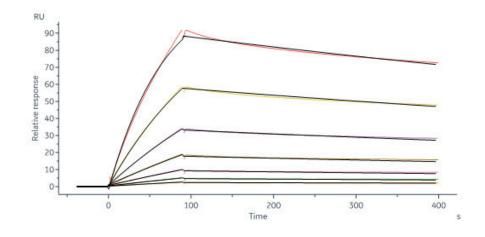


Biotinylated Human DLL4 Protein, His,Avitag™, premium grade

Catalog # DL4-H82E6



Bioactivity-SPR



Biotinylated Human DLL4, His,Avitag, premium grade (Cat. No. DL4-H82E6) immobilized on CM5 Chip can bind Human NOTCH1, Fc Tag (Cat. No. NO1-H5255) with an affinity constant between 1.00 nM - 30.0 nM as determined in a SPR assay (Biacore 8K) (QC tested).

Background

Delta-like protein 4 (DLL4) is also known as Drosophila Delta homolog 4 (Delta4), which contains one DSL domain and eight EGF-like domains. DLL4 is expressed in vascular endothelium. DLL4 is involved in the Notch signaling pathway as Notch ligand, which can activates NOTCH1 and NOTCH4. DLL4 is involved in angiogenesis and negatively regulates endothelial cell proliferation and migration and angiogenic sprouting. DLL4 can bind to Notch-1 and Notch-4.

Clinical and Translational Updates



>>> www.acrobiosystems.com

